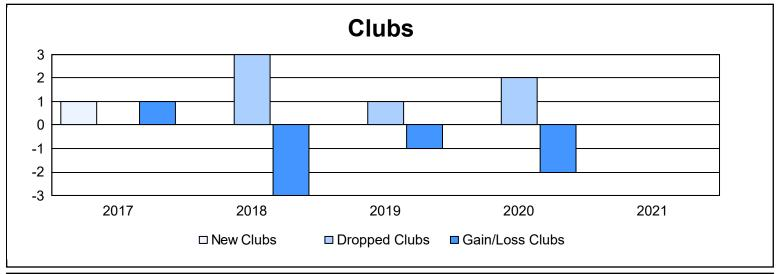
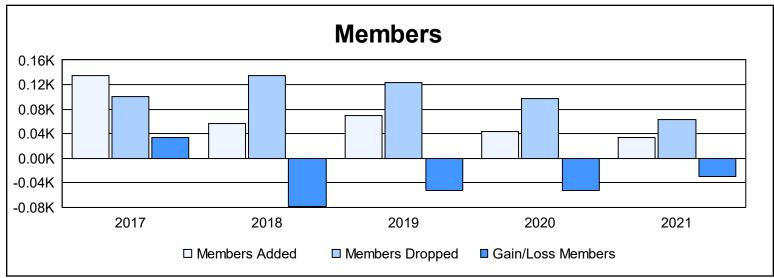
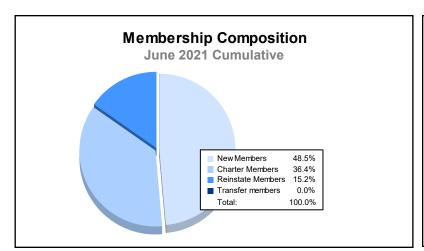
District 22 A

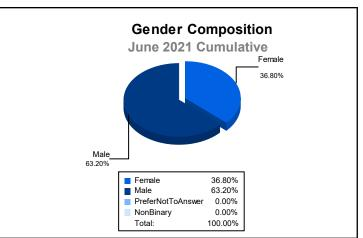
As of June 2021 Cumulative

Year	New Clubs	Dropped Clubs	Gain/ Loss Clubs	New Members	Charter Members	Reinstate Members	Transfer Members	Total Member Added	Total Members Dropped	Gain/ Loss Members
2016-2017	1	0	1	62	62	4	6	134	101	33
2017-2018	0	3	-3	50	0	3	3	56	135	-79
2018-2019	0	1	-1	55	1	6	8	70	123	-53
2019-2020	0	2	-2	32	0	0	12	44	97	-53
2020-2021	0	0	0	16	12	5	0	33	63	-30
Average	0	1	-1	43	15	4	6	67	104	-36









MBR0065 Page 2 of 2 8/17/2021 9:41:07AM